Technical data sheet

Wide span cable tray WKSG 160 A2

Item number: 6098579





Wide span cable tray system, perforated, with a side height of 160 mm. Straight connectors of type WRVL 160 should be ordered separately and in the appropriate quantity.

Magnetic shield insulation without cover 20 dB, with cover 50 dB.

Stainless steel

2B

Bright, treated

Master data

Item number	6098579	
Туре	WKSG 166 A2	
Description 1	Wide span cable tray	
Description 2	perforated, floor beaded	
Manufacturer	OBO	
Dimension	160x600x6000	
Colour	stainless steel	
Material	Stainless steel	
Surface	Bright, treated	
Surface standard		
Smallest sales unit	6	
Unit of quantity	Metre	
Weight	1324.17 kg	
Weight unit	kg/100 m	
CO2 Footprint (GWP) Cradle-to- Gate	65,8621 kg CO2e / 1 Meter	

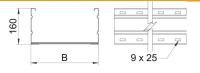
Technical data sheet

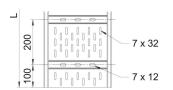
Wide span cable tray WKSG 160 A2





Dimensions





Dimension	160 X 600
Length	6,000 mm
Width	600 mm
Height	160 mm
Plate thickness	2 mm
Dimension B	600 mm
Dimension L	6,000 mm

Technical data

Connector version	Without connectors
Mounting system fastening type	Floor Ceiling Wall
Maintain electrical functions	no
Mounting perforation in base	yes
Usable cross-section	914 cm ²
Usable cross-section	91400 mm²
Rustproof steel, pickled	no
Side perforation	yes
Wide-span version	yes
Magnetic shield insulation with cover	50 dB
Magnetic shield insulation without cover	20 dB
Usable length	6000 mm
Type of connector, cable support system	Screwed

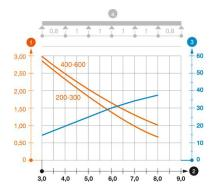
Technical data sheet

Wide span cable tray WKSG 160 A2





Loads		
	Insertable support spacings, min.	
	Insertable support spacings, max.	8 m
	Support spacing 3.0 m	3 kN/m
	Support spacing 3.5 m	2.73 kN/m
	Support spacing 4.0 m	2.5 kN/m
	Support spacing 4.5 m	2.24 kN/m
	Support spacing 5.0 m	2 kN/m
	Support spacing 6.0 m	1.6 kN/m
	Support spacing 7.0 m	1.3 kN/m
	Support spacing 8.0 m	1 kN/m



Load diagram, wide span cable tray, type WKSG 160

- Permitted cable tray/ladder load in kN/m without man load
- 2 Support width in m
- Rail bend in mm at permitted kN/m
- Load scheme during testing
 - Load curve with cable tray/ladder width in mm
- Strut bend curve according to support width