Technical data sheet US 5 support FT

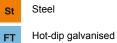
Item number: 6341616





U support of dimensions 50 x 50 mm with welded head plate. For fastening to horizontal concrete ceilings and steel girders. For bracket widths of 400 mm or more, or if the bracket is mounted at the end of a suspended support, we recommend the use of the spacer, type DSK 45.



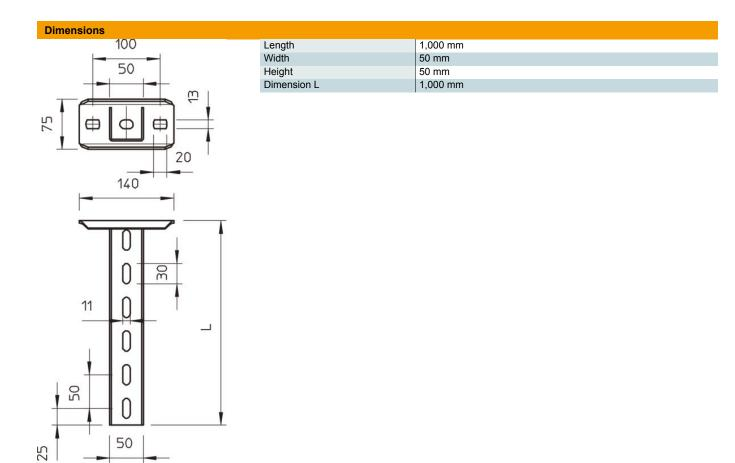


Master data

Item number	6341616
Description 1	Support
Description 2	with welded head plate
Manufacturer	OBO
Dimension	50x50x1000
Colour	zinc
Material	Steel
Surface	Hot-dip galvanised
Surface standard	DIN EN ISO 1461
Smallest sales unit	1
Unit of quantity	Piece
Weight	286 kg
Weight unit	kg/100 pc.
CO Footprint (GWP) Cradle-to- Gate	8,4075 kg COe / 1 Piece

Item number: 6341616





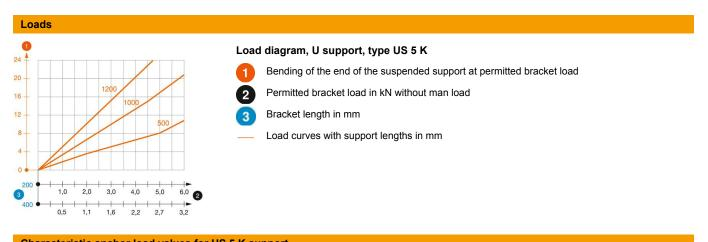
Technical data

Version for	U profile
Bracket length 200	5.75 kN
Bracket length 400	3.1 kN
Bracket length 600	2.2 kN
Maintain electrical functions	yes
Material thickness	2.5 mm
Maximum tensile load	10 kN
With toothing	no

Technical data sheet US 5 support FT

Item number: 6341616





Characteristic anchor load values for US 5 K support							
Single-sic	ed load						
	Max. load [kN]						
	Bracket width [mm]						

	Bracket width [mm]				
Anchor type	110%	210	310	410	
BZ3 10x90/0-30	4.31	3.18	2.51	2.06	
BZ3 12x110/0-35	5.82	4.29	3.39	2.77	

Max. total load F = cable weight + cable tray + bracket + suspended support. The tabular values for double-sided loads take the available axis spacing ai = 10 cm into account. The stated values are based on uncracked concrete of compressive strength C20/25. Please comply with the installation conditions of ETA(anchors).