Technical data sheet US 3 support FT

Item number: 6342362





Suspended support (U profile) of dimensions 50 x 30 mm with welded head plate

For fastening to horizontal concrete ceilings and steel girders. For bracket widths of 400 mm or more, or if the bracket is mounted at the end of a suspended support, we recommend the use of the spacer, type DSK 25.



St

Steel

FT

Hot-dip galvanised

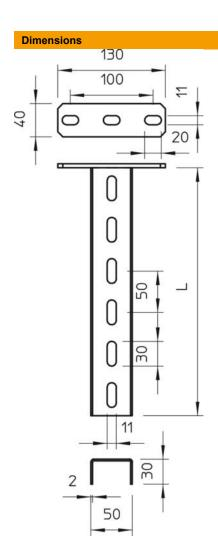
Master data

Item number	6342362		
Description 1	Support		
Description 2	with welded head plate		
Manufacturer	OBO		
Dimension	50x30x700		
Colour	zinc		
Material	Steel		
Surface	Hot-dip galvanised		
Surface standard	DIN EN ISO 1461		
Smallest sales unit	1		
Unit of quantity	Piece		
Weight	120.2 kg		
Weight unit	kg/100 pc.		
CO Footprint (GWP) Cradle-to- Gate	3,0344 kg COe / 1 Piece		

Technical data sheet US 3 support FT



Item number: 6342362



Length	700 mm
Length	2.29 ft
Width	50 mm
Height	30 mm
Plate thickness	0.08 in
Dimension L	700 mm

Technical data

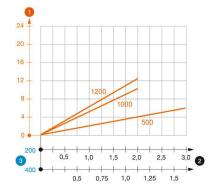
Version for	U profile
Bracket length 200	2.1 kN
Bracket length 400	1.1 kN
Maintain electrical functions	yes
Material thickness	2 mm
Maximum tensile load	5 kN
With toothing	no

Technical data sheet US 3 support FT



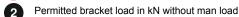






Load diagram, U support, type US 3 K

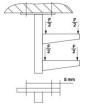
Bending of the end of the suspended support at permitted bracket load



Bracket length in mm

Load curves with support lengths in mm

Characteristic anchor load values for US 3 K suspended support Single-sided load



onigio diada load	Max. load [kN]				
	Bracket width [mm]				
Anchor type	110%	210	310	410	
BZ-U 8-10-21/75	2.18	1.59	1.25	1.02	
BZ3 10x90/0-30	3.05	2.00	1.49	1.18	
	'				

Max. total load F = cable weight + cable tray + bracket + suspended support. The tabular values for double-sided loads take the available axis spacing ai = 10 cm into account. The stated values are based on uncracked concrete of compressive strength C20/25. Please comply with the installation conditions of ETA(anchors).