## Technical data sheet US 3 support FT

**Item number: 6342351** 





Suspended support (U profile) of dimensions 50 x 30 mm with welded head plate.

For fastening to horizontal concrete ceilings and steel girders. For bracket widths of 400 mm or more, or if the bracket is mounted at the end of a suspended support, we recommend the use of the spacer, type DSK 25.



St

Steel

FT

Hot-dip galvanised

#### Master data

Item number	6342351			
Description 1	Support			
Description 2	with welded head plate			
Manufacturer	OBO			
Dimension	50x30x200			
Colour	zinc			
Material	Steel			
Surface	Hot-dip galvanised			
Surface standard	DIN EN ISO 1461			
Smallest sales unit	1			
Unit of quantity	Piece			
Weight	50.5 kg			
Weight unit	kg/100 pc.			
CO Footprint (GWP) Cradle-to- Gate	1,1786 kg COe / 1 Piece			

# Technical data sheet US 3 support FT





# 

Length	200 mm
Length	0.65 ft
Width	50 mm
Height	30 mm
Plate thickness	0.08 in
Dimension L	200 mm

## Technical data

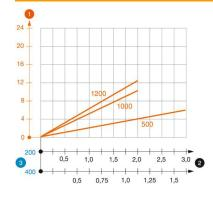
Version for	U profile
Bracket length 200	2.7 kN
Bracket length 400	1.5 kN
Maintain electrical functions	yes
Material thickness	2 mm
Maximum tensile load	5 kN
With toothing	no

## Technical data sheet US 3 support FT



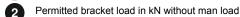


#### Loads



#### Load diagram, U support, type US 3 K

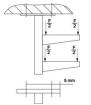
Bending of the end of the suspended support at permitted bracket load



Bracket length in mm

Load curves with support lengths in mm

### Characteristic anchor load values for US 3 K suspended support



Single-sided load					
	Max. load [kN]				
	Bracket width [mm]				
Anchor type	110%	210	310	410	
BZ-U 8-10-21/75	2.18	1.59	1.25	1.02	
BZ3 10x90/0-30	3.05	2.00	1.49	1.18	

Max. total load F = cable weight + cable tray + bracket + suspended support. The tabular values for double-sided loads take the available axis spacing ai = 10 cm into account. The stated values are based on uncracked concrete of compressive strength C20/25. Please comply with the installation conditions of ETA(anchors).