Technical data sheet US 3 support FT

Item number: 6342370





Suspended support (U profile) of dimensions 50 x 30 mm with welded head plate.

For fastening to horizontal concrete ceilings and steel girders. For bracket widths of 400 mm or more, or if the bracket is mounted at the end of a suspended support, we recommend the use of the spacer, type DSK 25.



St

Steel



Hot-dip galvanised

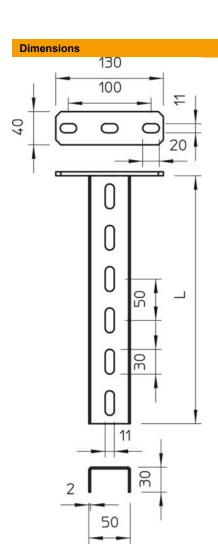
Master data

Item number	6342370
Description 1	Support
Description 2	with welded head plate
Manufacturer	OBO
Dimension	50x30x1100
Colour	zinc
Material	Steel
Surface	Hot-dip galvanised
Surface standard	DIN EN ISO 1461
Smallest sales unit	1
Unit of quantity	Piece
Weight	175.9 kg
Weight unit	kg/100 pc.
CO Footprint (GWP) Cradle-to- Gate	4,5541 kg COe / 1 Piece

Technical data sheet US 3 support FT



Item number: 6342370



Length	1,100 mm
Length	3.6 ft
Width	50 mm
Height	30 mm
Plate thickness	0.08 in
Dimension L	1,100 mm

Technical data

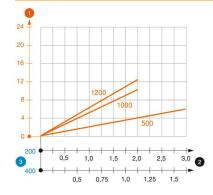
Version for	U profile
Bracket length 200	2.1 kN
Bracket length 400	1.1 kN
Maintain electrical functions	yes
Material thickness	2 mm
Maximum tensile load	5 kN
With toothing	no

Technical data sheet US 3 support FT

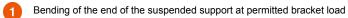




Loads



Load diagram, U support, type US 3 K

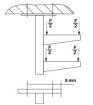


Permitted bracket load in kN without man load

Bracket length in mm

Load curves with support lengths in mm

Characteristic anchor load values for US 3 K suspended support Single-sided load



Cirigio diada idaa						
	Max. load [kN]	Max. load [kN]				
	Bracket width [mm]					
Anchor type	110%	210	310	410		
BZ-U 8-10-21/75	2.18	1.59	1.25	1.02		
BZ3 10x90/0-30	3.05	2.00	1.49	1.18		
	,					

Max. total load F = cable weight + cable tray + bracket + suspended support. The tabular values for double-sided loads take the available axis spacing ai = 10 cm into account. The stated values are based on uncracked concrete of compressive strength C20/25. Please comply with the installation conditions of ETA(anchors).