Technical data sheet

Mesh cable tray GR-Magic® 55 A4

Item number: 6001095





Mesh cable tray with shaped connector of side height 55 mm. No additional connection components are required for the mesh cable tray, it is simply interlocked. The grid width is 50 x 100 mm (exception: GRM 55/50 = 20 x 100 mm).

Magnetic shield insulation without cover 15 dB, with cover 25 dB.



Master data

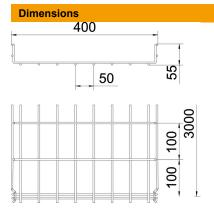
Item number	6001095
Description 1	Mesh cable tray GRM
Manufacturer	OBO
Dimension	55x400x3000
Colour	stainless steel
Material	Stainless steel
Surface	Bright, treated
Surface standard	
Smallest sales unit	3
Unit of quantity	Metre
Weight	234.667 kg
Weight unit	kg/100 m
CO Footprint (GWP) Cradle-to- Gate	11,9219 kg COe / 1 Meter

Technical data sheet

Mesh cable tray GR-Magic® 55 A4

Item number: 6001095



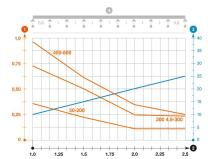


3,000 mm
400 mm
15.75 in
55 mm
2.17 in
400 mm
58 mm

Technical data

Connector version	Integrated connector
Mounting system fastening type	Floor Ceiling Wall
Maintain electrical functions	yes
Integrated partition	Without
Usable cross-section	175 cm ²
Usable cross-section	17500 mm²
Profile shape	U-shaped
Rustproof steel, pickled	yes
Screwless connector	yes
Wide-span version	no
Load test type according to IEC 61537	Туре II
Type of connector, cable support system	Click fastening

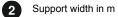
Loads



Insertable support spacings, min.	1 m
Insertable support spacings, max.	2.5 m
Support spacing 1.0 m	0.9 kN/m
Support spacing 1.5 m	0.6 kN/m
Support spacing 2.0 m	0.3 kN/m
Support spacing 2.5 m	0.25 kN/m

Load diagram, mesh cable tray, type GRM 55 VA

Permitted cable tray/ladder load in kN/m without man load



3

- Rail bend in mm at permitted kN/m
- Load scheme during testing
- Load curve with cable tray/ladder width in mm
- Strut bend curve according to support width